



24-Port 10/100/1000Mbps

Managed Ultra PoE Switch with 4

RSTP

1000M Combo Uplink

PoE++ 802.3af/at



IPv6/IPv4 ACL/QoS



Key Features:

Ports: Provide 24*10/100/1000Mbps PoE ports and 4 *1000Mbps Combo Uplink,1Console port PoE Standard: IEEE802.3af/at/bt Power over Ethernet (PoE) Compliant Total Power: Total power budget of 600W and 65W for singe PoE ports Self-adaption: RJ45 port supports 10/100/1000Mbps Auto MDI/MDIX Managed: Support remote web managed, VLAN and storm contro and IPV6 managementl etc. Wide Application: Designed for Wifi AP and IP Security camera.LED Lighting etc Surge protection: Protect the device from lighting surges and others electrical hazards Considerate Design: Rack mount installation with fanless design Easy to use: Plug and play, No configuration required

Versatile PoE Port

Featuring 24* 10/100/1000Mbps PoE ports which support IEEE802.3af/at/bt standard and 4 * 1000Mbps Uplink and 4 Gigabit SFP ports. the Benchu Group PoE switch provides Maximun power budget of 600W and 65W for single PoE ports sepectively, allowing users to have several different Networking products configured



Surge Protection Design

Reaching 6KV surge protection, the PoE ports owns the capacity to keep the PoE Switch from lightning strikes and other electrical surges, offering reliable performance even in some harsh environments.





Cost-effective IPv6 Managed Gigabit PoE Switch Solution

With layer 2+ managed Gigabit PoE Switch, It provides IPv6/IPv4 management and built-in L2/L4 Gigabit Switching engine, and supports high-speed transmission of surveillance images and videos.



802.3bt PoE++ 65watt Power over 4-pair UTP PoE switch adopts the IEEE 802.bt PoE++ standard and PoH technology, it is capable to source up to 65-90 watts of power by using all the four pairs of standard Cat5e/6 Ethernet cabling to deliver power and full-speed data to each remote PoE compliant powered device (PD)

SP7500-24GP4GC-BT

24-Port 10/100/1000Mbps Managed Ultra PoE Switch with 4 1000M Combo Uplink

Technical Datasheet

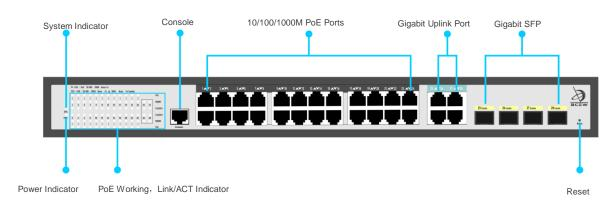
Model	SP7500-24GP4GC-BT	
Hardware Specifications		
Connector	2410/100/1000BASE-T RJ45 auto MDI/MDIX ports 4 10/100/1000BASE-T RJ45 auto MDI/MDIX ports 4 1000 Base-X SFP Slots 1 Console port	
PoE Port	24 10/100/1000Mbps POE PSE port	
SFP	Singe fiber/Dual fiber supported. Distance vary the module	
Thermal Fan	Fanless Design	
LED indicators	Power Indicator: PWR(green). Network Indicator: Link(yellow) PoE Working Indicator: PoE(green)	
Switch Architecture	Store and Forward	
Transmission model	IEEE802.3X full-duplex and Backpressure half-duplex	
	Backplane bandwidth	64Gbps
Switch Performance	Packet forwarding rate	47.61Mpps
	MAC address	16k
Power requirement	AC100-240V 50/60Hz	
ESD Protection	6KV ESD	
Dimension(W×D×H)	440mm x 290mm x 44.5mm(17.32in x 11.42in x 1.75in)	
Weight	5kg	
Power over Ethernet (PoE) Specifi	ications	
Network standard	IEEE802.3i 10 BASE-T IEEE802.3u 100 BASE-TX IEEE802.3x Flow Control IEEE802.3af Power over Ethernet IEEE802.3at Power over Ethernet IEEE802.3bt Power over Ethernet IEEE802.3az EEE	
PoE Standard	IEEE 802.3af Power over Ethernet/PSE IEEE 802.3at Power over Ethernet Plus/PSE IEEE 802.3bt Power over Ethernet Plus/PSE	
PoE Supply Type	1/2(-), 3/6(+),4/5(+), 7/8(-)	
PoE Power Output	Per Port 52V DC. max.70 watts	
PoE Power budget	600W/800W	
Layer 2 Functions		
Port Mirroring	TX / RX / both Many-to-1 monitor	
Vlan	802.1Q tagged-based VLAN Up to 256 VLAN groups, out of 4094 VLAN IDs 802.1ad Q-in-Q tunneling Voice VLAN;Protocol VLAN;Private VLAN (Protected port),GVRP	
Link Aggregation	IEEE 802.3ad LACP and static trunk	

	Supports 8 groups of 8-port trunk	
	STP, IEEE 802.1D Spanning Tree Protocol	
Spanning Tree Protocol	RSTP, IEEE 802.1w Rapid Spanning Tree Protocol	
	MSTP, IEEE 802.1s Multiple Spanning Tree Protocol	
	IGMP (v2/v3) snooping	
IGMP Snooping	IGMP querier	
	Up to 256 multicast groups	
MLD Snooping	MLD (v1/v2) snooping, up to 256 multicast groups	
Access Control List	IPv4/IPv6 IP-based ACL / MAC-based ACL	
PoE Management	Open or close port Standard POE scheduling management Power and current display Automatic restarting function of equipment dead machine Timing Support IP bindings restarting	
QoS	8 mapping ID to 8 level priority queues	
	Port number	
	802.1p priority	
	802.1Q VLAN tag	
	DSCP field in IP packet	
	Traffic classification based, strict priority and WRR	
	IEEE 802.1X port-based authentication	
	Built-in RADIUS client to co-operate with RADIUS server	
	RADIUS / TACACS+ user access authentication	
	IP-MAC port binding	
	MAC filtering	
Security	Static MAC address	
	DHCP Snooping and DHCP Option82	
	STP BPDU guard, BPDU filtering and BPDU forwarding	
	DoS attack prevention	
	ARP inspection	
	IP source guard	
Management Function		
Basic Management Interfaces	Web browser / Telnet / SNMP v1, v2c, V3	
	Firmware upgrade by HTTP / TFTP protocol through Ethernet network	
	Remote / Local Syslog,System log,LLDP protocol ,SNTP	
Secure Management Interfaces	SSH, SSL, SNMP	
SNMP MIBs	RFC 1213 MIB-II	
	RFC 1215 Generic Traps	
	RFC 1493 Bridge MIB	
	RFC 2674 Bridge MIB Extensions	
	RFC 2737 Entity MIB (Version 2)	
	RFC 2819 RMON (1, 2, 3, 9)	
	RFC 2863 Interface Group MIB	
	RFC 3635 Ethernet-like MIB	
Environment		
Safety	FCC Part15 Class A,CE.RoHs	
Environment specification	Operating temperature: -20°C~55°C, operating humidity: 5%~95%	
	Storage temperature: -40℃~75℃, storage humidity: 5%~95%	


SP7500-24GP4GC-BT

24-Port 10/100/1000Mbps Managed Ultra PoE Switch with 4 1000M Combo Uplink

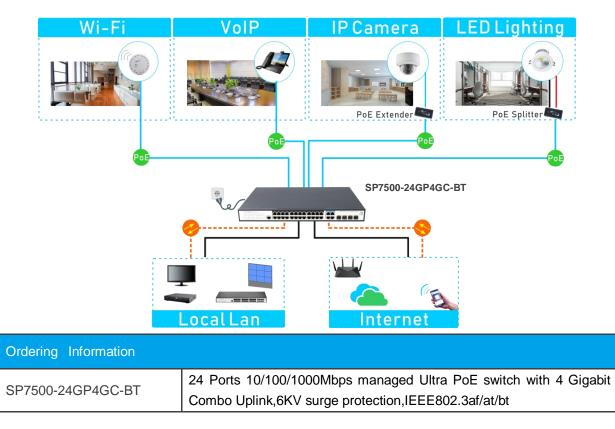
Interfaces



Structure Diagrams



Applications



3F,Block A3,Silicon Vally Industrial Park,Sili Rd,Guanlan,LongHua district, Shenzhen China,